

UNIVERSITÄTS-RECHENZENTRUM



UNIVERSITÄT HEIDELBERG ZUKUNFT SEIT 1386

REQUEST FOR A MATHEMATICA LICENCE KEY FOR STUDENTS (SELF-SERVICE) AND INSTALLATION AND ACTIVATION OF THE SOFTWARE

V1 (Translation) - 23.06.2023

IMPRESSUM

HERAUSGEBER

Universität Heidelberg Universitätsrechenzentrum Im Neuenheimer Feld 330 69120 Heidelberg

GELTUNGSBEREICH

Gilt für alle IT-Administrator:innen.

ÄNDERUNGSHISTORIE

Version	Stand	Bearbeitet von	Änderungen/Kommentar
1	23.06.2023	Kadir-Vahid Hubenov	
2			
3			
4			
5			
6			
7			
8			

CONTENTS

1	Request licence key	4
2	Installation of the software	8
3	Activating the licence key1	5

1 REQUEST LICENCE KEY

1. Open the Mathematica (Student Self-Service) web page.

https://user.wolfram.com/portal/requestAK/f4df1aa454bb5da28f11e6d62153e5e82650f4aa

c//account. welfram.com /login/loauth3/kign-in	🏶 WOLFRAM	\$		9	=
	🏶 WOLFRAM				
	Sign In [707] O				
	Control Don't have a Welfram ID1 Create one.				
		Cardinor Cardinor Don't have a Weiltam IDT Create one.	Contrave Don't have a Wolfram (D) Canada one.	Cardinae Continue Don't have a Welfram (D1 Create one.	Cardhae Don't have a Wolfram (07 Create even.

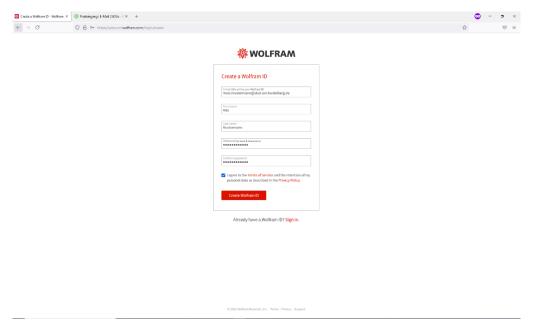
2. Select the green marked link "Create One". This will create a new Mathematica ID.

→ 0 0 8 minutes	and an and the product of the produc	0
	🍀 WOLFRAM	
	Sign in	
	Continue	
	Don't have a tradition of Conare one.	

- 3. Fill in the form with the applicable user data
- E-Mail
- First Name
- Last Name
- Password

and activate the check box. Then select the button: "Create Wolfram ID".

Important: Please use your @stud.uni-heidelberg.de address to enable a successful activation of your licence.



4. Check the entries, enter the expected year of graduation and select your subject area from the drop-down menu. Finally, confirm with "Submit".

olfram Activation Key Request Fo	orm	
recht Karls Universitaet Heidelberg		
	*Recure	d
Enter your contact information		
NOTE: Please fill out this form in English, with English characters only	ly (no umlauts, accents, or other special characters).	
First Name*		
Mass		
Last Name*		
Mustermann		
Email		
max.mustermann@muster.uni-heidelberg.de		
Department"		
Physics V		
Notes/Machine Name		
		4
Select a product		
Product		
Mathematica for Sites (Single Machine)		
Version 132.0.0		
Submit		

Universitätsrechenzentrum

V1 (Translation), 23.06.2023 Intern 5. A confirmation is now displayed and two e-mails are sent to the previously specified e-mail address.

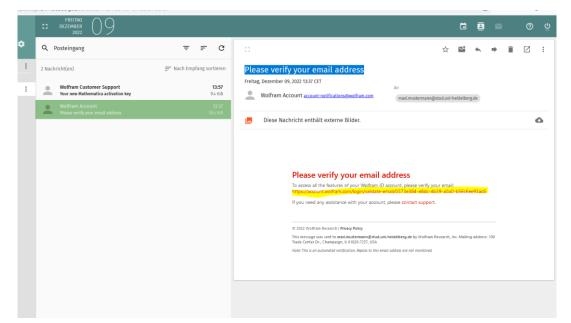
Hram User Portal	× (2) Posteingang E-Ma	alsoc × +		∞ -	0
→ C	O A https://user.w	xolfram.com/portal/requestAK/Hdf1aa454bb5da28f11e6d62153e5e82650f4aa	90%		
DLFRAM		Welcome maxi.muste	rmann@stud.	uni-heidelber	g.de Sig
			Manage	Nolfram ID 🔍	Give Feed
WOLFRAM	USER PORTAL				
Check You	r Email for Activatior	ı Key			
Thank you! An activ	ation key has been generated and the	"Your new Mathematica activation key" email will be sent to maximustermane@studuei.heidelberg.de. It may take 3.5 minutes to receive that email.			
This keywill allow	you to use the product until December	24, 2022. If your request is approved by your Site Administrator, this adivation key will automatically be extended.			
Please follow the li	nk in this email to sign in to the Wolfra	m User Portal and download the installer(s) for this product.			
Product:	Mathematica for Students for Sites				
Version:	13.1.0				
Configuration:	Single Machine				
Platform:	All				
First Name:	Max				
Last Name:	Mustermann				
Email:	maxi.mustermann@stud.uni-heidelberg.de				
Generate another a	activation key »				
© 2022 Wolfram Terr	ts Privacy				

Chat with us

In the following screen shot you can see the two emails that were sent to the specified e-mail address.

		C DEZEMBER U 9	
e	\$	Q Posteingang	÷ ≞ G
g.de let	:	2 Nachricht(en)	- Nach Empfang sortieren
	:	Wolfram Customer Support Your new Mathematica activation key	13:57 9.4 KiB
		Wolfram Account Please verify your email address	13:37 18.4 KiB

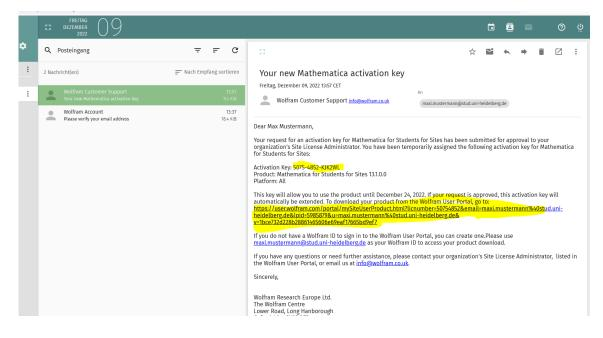
6. Open the email with the subject: "Please verify your email address" and confirm the email address.



You are directed to the following page:

Wolfram User Pestal	×	X 🛞 (D)Postelingung (E.Mall (320: X 🔣 Accurat Vaillant: Vaillant: Ac X +		•	 3)
→ 0°		O 🔒 https://account.wolfame.com/login/validate-email/0373a04+e0de-4039-a0a0-b56e6e491ae5	欱		
DLFRAMACCOUN	ιт				
					 _
		🖌 All done!			
		Your Wolfram ID is verified.			
		You can manage your Wolfram ID email and password in your			
		You'can manager you woaran to write and password in your Wolfram Account.			
		Manage your Wolfram ID			

7. Open the second e-mail with the subject: "Your new Mathematica activation key". This is the licence key and the link where the software can be obtained.



2 INSTALLATION OF THE SOFTWARE

8. Select the link from which the software is to be obtained and then download the software. The following web page opens, where you can select your preferred version depending on the documentation and the operating system used.

am User Portal X 💿 Por	steingang E-M	ail SOGo - U 🗙 🔡 V	olfram User Portal	K 🔯 Account Verified - Walfram Ac: X 🛛 +	∞ -	σ
0	https://use	er.wolfram.com/portal	mySiteUserProduct.html?lic	mumber=507548528temail=maxi.mustermann%40stud.uni-heidelberg.de&lpid=59858798tu=maxi.mustermann%40stud.uni-heidelberg.de&tv=1bce732d228b200	\$	\odot
RAM				Webow mast mote	rmann@stud.uni heldelberj karageviofan 0 😅	
OLFRAM USER PORTAL						
y Products and Services About Portal						
reducts > Product Summary Premier Service	Bupport					
athematica for Students for recht Karls Universitiast Heidelberg	Sites					
roduct Information						
View Activation Keys Get Dow	mbads	Site License :				
Product Name: Mathematica for Students for Sites		Licence Expiration Site Licence Denet				
License: 5075-6552		Prenter Senice (2)	Access Berwitts			
Parent 5075-4006 License/Group ID: 5075-4006		Product Support	Get Support			
License Class: Single Mechine		Have a question	? Contact your Site			
Use Class: Student Unlimited Sile		Administrator.				
Processes: Controling 8 Conocting 16		Holger Altenba holger altenbach	ds Qurz. uni-hei delberg. de			
Literae agreement a						
ictivation Keys						
Enter this key during installation to activate you	r product.		How tops actuation work? + Need to actuate manuality + 5/stem requirements +			
Activation Key 👔	Deactivate	Version Stat	6 Expiration Data			
5075-4252-KJK2WL	۲	13.1.0 Avit	ng lion			
lownloads						
Current Version Previous Versions			installation instructions + installation instructions for USB offwes +			
Product Methematics + Documentation	Version 13.1.0		Direct File Download**			
Cocumentation Only (English)	131.0	Windows MIRCOS Windows microS	Windows mecO5			
Documentation Only (Bimplified Chinese)	12.1.0	Windows	Unux Windows mex00 Unux			
Documentation Only (Japanese)	13.1.0	Windows me008	Windows mat08 Unix			
Mathematica (with web documentation access)	13.1.0	Windows maccis	Windows macOS Linux			
Standard download provides the download manager that is a Torrect file download provides the large and complete inster	eed to obtain the installe	don file.				
- Lined his control protoes the large and complete insta	lation file through your b	rovser download.				

How-to: REQUEST FOR A MATHEMATICA LICENCE KEY FOR STUDENTS (SELF-SERVICE) AND INSTALLATION AND ACTIVATION OF THE SOFTWARE Universitätsrechenzentrum

V1 (Translation), 23.06.2023 Intern

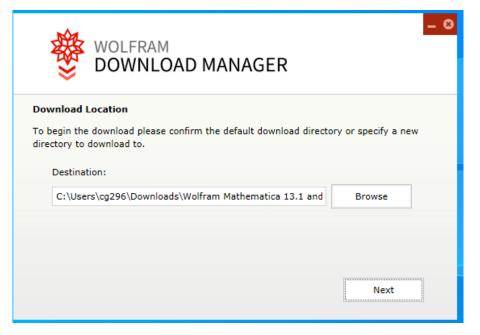
0	A https://utar.w	alfram com/ocutal/	muSital IsarProduct html?lic	umber - 507548528temail - maximustermann%40stud.uni - heidelberg.de8tpid - 59858798tu - maximustermann%40stud.uni - heidelberg.de8tv - 1bce732d228b2 0 70% 🟠		
LFRAM USER PORTAL	- indentymental		nyaneonin taasantiintiis			
CITIZEN OVERTONIAL						
Picoulds and Services About Portal					 _	4
ducts > Product Summary Premier Service	i Support					
thematica for Students for ron Karls Universitiest Heidelberg	Sites					
oduct Information						
Vew Activation Keys Get Dov	and the second se					
		Sile License Ba				
oduct Nama: Instruments for Bucteria for State		Bits License Danelli				
artaw. 0070-4002		Premier Berviol 2	Access Denetts			
NAT STIT-40M		Product Support	Get Support			
Denne Cause Dright Machine		Have a day of the	P Contact your Site			
e Classi: Student Unitediati Site		Administrator.				
Controlling & Controlling & Controlling IS		Holger Alteribasi kolser alteribasi	h Jurz uni-heideberg, de			
ania spremert -						
				Download File Information		
vation Keys				Materialitia - Doumentation		
ivation keys				weekon. 1310		
Enter this key during installation to activate you	r product.		How core accurate voter a Name to accurate manuality a	Ruttoric Immoni Reference, Strictering, Strictering, Strictering		
			Dyslem requirements +	Personal constrainty (C. C. C		
Addivation King (2)	Destivate Ve	sion Matur	a Expiration Data	NOT Character 055125514054677800411954055500		
171-182-K.HOM	(A) (A)	a Arati	9	Mode Chemicanian (1999) 2023/24/24/24/24/24/24/24/24/24/24/24/24/24/		
		Kal	se.	International and an and a strateging and and and an		
				Whotever, users care users of the profession approximation.		
vnloads				Def overage Campe		
			Instantion Instructions +			
Current Version Previous Versions			name or restrictions for used others -			
Product	Version	Bandwid Doveload*	Direct File Download**			
Mathematics + Documentation	1510	strends match	Line .			
Conumentation City (English)	12.10	Minima March	mattos Uno			
Documentation Only (Simplified Onlinear)	58.1.8	1010000 marX35	1000044 106005 1250			
Cocumentation Only (Japanese)	13,1.0	Sincoul macOS	Mittobus macros			
Mathematics with web occurrentation accesses	151.0	medani. macOS	Without a second			
Standard download provides the counteal number that is · Oract the counteal provides the same are compare insta	used to obtain the installation file lation file through your provider	esercat.				

9. Start the download by selecting the marked button. The set-up file is then downloaded.

Confirm the download:

Öffnen von Mathem	atica_13.1.0_BND	L_WIN_EX	P.exe	
Sie möchten folger	ide Datei öffnen:			
Mathematica	_13.1.0_BNDL_W	/IN_EXP.e	xe	
Vom Typ: app	lication/exe (2,3 l	MB)		
Von: https://f	iles.wolframcdn.o	om		
⊖ <u>Ö</u> ffnen mit	Durchsuchen]		
Oatei speiche	ern			
Eür Dateien	dieses Typs imme	r diese Ak	tion ausführe	n
			OK	Abbrech
			OK	Abbrech

10. After the setup file has been downloaded, please execute it. Then select a directory and click on "Next".

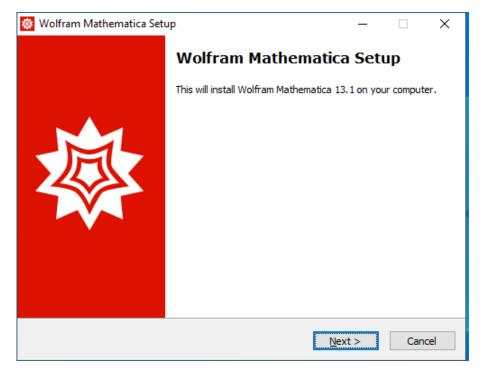


The Mathematica setup then downloads the relevant software packages from the internet.

11. Once the download has finished, click on the "Launch" button. (Confirm any system messages with "Yes").

	WOLFRAM DOWNLOAD	MANAGER	- 0
i Status		🍄 Settings	
	Volfram Mathematica Complete	13.1 and English Document	ation

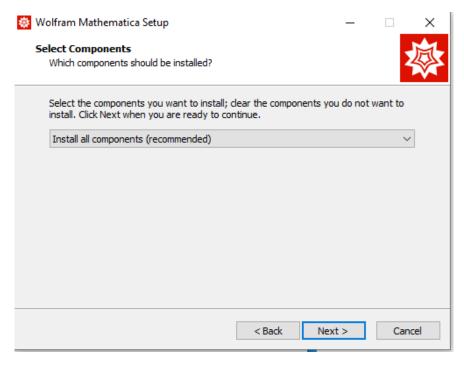
12. The Mathematica setup starts automatically after successful completion. At this point, please select "Next".



13. Now select the desired target directory for the software installation and confirm again with "Next".

🔯 Wolfram Mathematica Setup 🛛 –	-		×
Destination Location Where should Wolfram Mathematica be installed?			
Setup will install Wolfram Mathematica into the following folder.			
To continue, dick Next. If you would like to select a different folder, did	k Brov	vse.	
C:\Program Files\Wolfram Research\Mathematica\13.1	Bro	wse	
At least 5.915,2 MB of free disk space is required.			
< Back Next >		Ca	ncel

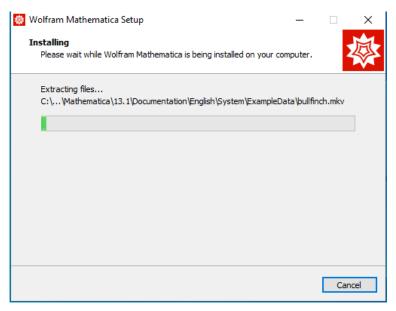
14. Select the components for installation. In this case, "Install all components" was selected. Then confirm with "Next".



15. Check the settings and start the installation.

🜞 Wolfram Mathematica Setup 🦳 —		X
Ready to Install Setup is now ready to begin installing Wolfram Mathematica on your comp	outer.	
Click Install to continue with the installation, or click Back if you want to cl settings.	hange an	y
Destination location: C:\Program Files\Wolfram Research\Mathematica\13.1		^
Setup type: Install all components (recommended)		
Selected components: Wolfram Mathematica 13.1 Required Components Microsoft Visual C++ Redistributable Optional Components WolframScript		Ū
<	2	, *
< Back Install		Cancel

16. The installation begins by selecting the "Install" button in the previous step.



17. After the installation is complete, the programme should start after you click on the "Finish" button (if the "Launch Wolfram Mathematica" checkbox has been selected).

😻 Wolfram Mathematica Set	nb — 🗆 X							
	Completing the Wolfram Mathematica installation							
	Wolfram Mathematica has been installed on your computer.							
	Click Finish to exit.							
	✓ Launch Wolfram Mathematica							
	Finish							

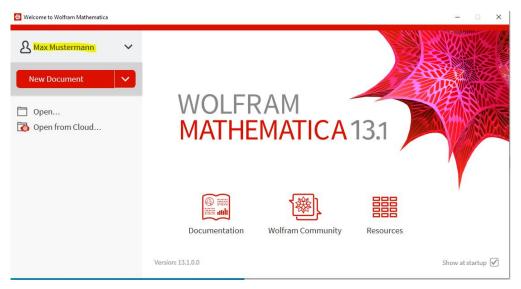
18. After the programme has been started, you can log into the Wolfram Cloud. For this purpose, please use the previously created log-in data.



The familiar web form for entering the user details appears.

Sign In - Wolfram	+		0	-]	×
\leftrightarrow \rightarrow C \cong account.wolfram	n.com/login/oauth2/sign-in	07	6 ₃	☆	≡J		:
	Email maxi.mustermann@stud.uni-heidelberg.de Continue						
	Don't have a Wolfram ID? Create one.						
	© 2022 Wolfram Research, Inc. Terms Privacy Support						

19. Now you are logged into the Wolfram Cloud via the Mathematica software. However, the licence key is not yet activated.



3 ACTIVATING THE LICENCE KEY

20. You can then close the software via (X). The following window appears:

- 合い の の し つ し つ し つ し つ し つ し つ し つ し つ し つ し つ し つ し つ し つ し つ し つ し つ し つ し つ つ つ し つ つ つ つ つ つ つ つ つ つ つ つ つ	Wolfra	m Mathe	ematica									_		\times
File	Edit	Insert	Format	Cell	Graphics	Evaluation	Palettes	Window	He	elp				
		W	OL	FF	RAM	MA	ГНЕ	MA	Т	IC,	A 1	3.1		
		((\mathbf{x})	$\langle \rangle$		
		New	Noteboo	k		Ор	en				Qui	it		
								(Always	exit afte	erclosing	g last win	dow

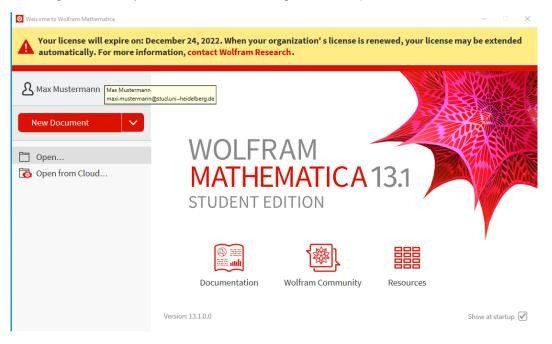
21. In this window, you can activate the licence key. To do this, click on the "Help" tab and then select "Enter Activation Key".

魯 \	Volfra	m Mathe	ematica							- 🗆	×	
File	Edit	Insert	Format	Cell	Graphics	Evaluation	Palettes	Window	Help			
										Wolfram Documentation		
										Find Selected Function		F1
		$\lambda /$	\cap	FR	ΔΜ	MA	ГНF	MΔ.		Wolfram Account Settings		
		vv				1417 (Sign out Max Mustermann	l i	
										Wolfram Website		
			100							Demonstrations		
			505							Internet & Mail Settings		
		New	Notebool	k		Ор	en			System Information		
										Give Feedback		
										Register Software		
								ſ		Enter Activation Key		
										Why the Beep?		
										Why the Coloring?		
										Welcome Screen		
										About Wolfram Mathemat	ica	


22. To activate the key, enter the licence key received in advance via e-mail in the following window and confirm with "Activate":

😣 Wolfram Product Activation		×						
WOLFR	RAM MATHEMATICA							
Activate onli	ne							
Type your Activa	tion Key below and click the Activate button.							
Activation Key	5075-4852-KJK2WL							
((XXXX-XXXX-XXXXXX)							
What is online activation? »								
Wolfram Privacy	Policy »							
Cancel Other ways to activ	ate	Activate						

23. Now the software is activated by the user. A banner will appear informing you that the licence for the software will expire within the next 15 days from the day of activation. Now your licence application will be checked and activated internally at the university (for this it is necessary that you have registered with your @stud.uni-heidelberg.de address).



24. After the licence has been checked and activated by an administrator of the Mathematica team, the software is licenced and the banner disappears.



オ www.uni-heidelberg.de